# **PV-5110**

## **SERIES 304 – Profile Projectors**

- Floor-standing model using overhead illumination which allows a large, conveniently positioned screen so that projected images can be easily traced or compared with a template.
- Digital readout protractor screen (including zero-setting, ABS/INC coordinate switching functions) for easy and error-free angle measurement.
- The optional oblique surface illumination unit (172-422) provides clear and bright images, allowing easy inspection of non-reflective workpieces such as plastic parts or printed materials.

MeasurLink® ENABLED

Data Management Software by Mitutovo



### **Specifications**

Specifications				
Model		PV-5110		
Code No.		304-919E		
XY stage travel	range	200 x 100 mm		
Measurement r	nethod	Linear encoder		
Resolution		0.001 mm		
Focussing meth	od	Manual		
Quick-release n	nechanism	X and Y axes		
XY stage size		380 x 250 mm		
Effective glass s	size	266 x 170 mm		
Swivel function		±3°		
Maximum stage	e loading	5 kg		
Contour	Light source	Halogen bulb (24V, 150W)		
illumination	Optical system	Telecentric zoom		
marmination	Functions	2-step (high/low) brightness switch, heat-absorbing filter, cooling fan		
	Light source	Halogen bulb (24V, 150W)		
Surface	Optical system	Vertical illumination		
illumination	Functions	Adjustable condenser lens, oblique illumination (for 5X, 10X and 20X),		
	Turicuons	heat-absorbing filter, cooling fan		
Mass		210 kg		

### **Technical Data**

Projected image: Inverted

Protractor screen

Effective diameter: 508 mm (20")
Screen material: Fine-ground glass
Screen rotation: ±360°, fine feed and clamp
Angle reading: Digital counter (LED)

Resolution: 1' or 0.01° (switchable)

Range: ±370°

ABS/INC mode switching, zero set

Reference lines: Cross hairs

Projection lens: 10X (**172-402**) Optional: 5X, 20X, 50X, 100X

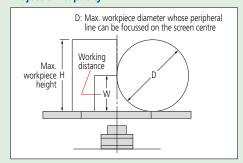
Magnification accuracy

Contour illumination: ±0.1% or better Surface illumination: ±0.15% or better

Maximum workpiece

height: Refer to *Projection Capacity* below Power supply: 240VAC ±10%, 50/60Hz

### **Projection Capacity**



Unit: mm

	Magnification				
	5X	5X 10X 20X			100X
View field	ø101.6	ø50.8	ø25.4	ø10.16	ø5.08
W	60 (27)	60		32.4	22.5
Н	125	181 206		8	7
D	120		64.8	45	

(): When using surface illumination.

### **Optional Accessories**

•			
Code No. Description			
172-116	Standard scale (50 mm)		
172-117	Standard scale (2")		
172-160-2	Green filter		
172-161	Reading scale (300 mm)		
172-162	Reading scale (12")		
172-319	Canopy		
172-329	Reading scale (600 mm)		
172-330	Standard scale (80 mm)		
172-401	5X projection lens set		
172-402	10X projection lens set		
172-403	20X projection lens set		
172-404	50X projection lens set		
172-405	100X projection lens set		
332-151	OPTOEYE-200 image edge		
	sensor*		
011534	1534 MC special cleaner		
512305	Halogen bulb (24V, 150W)		
12AAA807D	RS-232C cable		
12AAF182	Digital counter stand		

Fixture and stage accessories refer to page J-30. QM-Data200 2D data processing unit refer to page J-28. KA Counter digital counter refer to page H-10.



<sup>\*</sup> For details refer to page J-29.

### **Technical Data**

Power supply:

Program functions: Part program creation, execution,

editing

Statistical processing: Number of data, maximum value,

minimum value, mean value, standard deviation, range, histogram

Element memory: Maximum of 1000 elements
Element recall: Point, line, circle, distance, ellipse, rectangular hole, slotted hole,

intersection and intersecting angle

Element key-in: Point, line, circle
Display system: Colour graphic TFT LCD
Measurement result

file output: RS-232C output (CSV format,


MUX-10F format)

Display language: Japanese/English/German/French/

Italian/Spanish/Portuguese/Cheskey/ Chinese (simplified/traditional), Korean

Data input: RS-232C, X/Y/Z-axis signal, footswitch
Data output: RS-232C, printer

240VAC ±10%, 50/60Hz



264-156E Flexible-arm type.



### Intuitive panel design

The QM-Data200 employs Geometry Keys to accelerate the measurement process. The routine of probing geometric features and combinations is implemented from these dedicated keys on the front panel. Simply clicking a key and then capturing the feature coordinates means you can complete the measurement quickly and accurately. This improves operator productivity, reduces errors and saves operation time and cost.

# **Optional Accessories**

### SERIES 264 - QM-Data200 2D Data Processing Unit for Profile Projectors

- The QM-Data200 is a geometric readout/analysis unit for optical instruments such as profile projectors and measuring microscopes.
- This unit features powerful 2D coordinate measurement capabilities with easy-to-use key operation.
- The QM-Data200 improves operator productivity, minimizes errors and saves total measurement time and production cost.
- Informative graphic displays on the large LCD screen make for easy measurement operations.
- One-key operation for combined measurements that are often used (circle-circle distance, etc.).
- The AI measurement function (Automatic Identification of measuring item) eliminates switching between the measurement command keys.
- Equipped with a measurement procedure teaching function and measuring position navigation in Repeat mode.
- The user-menu function allows the user to store measurement commands or part programs to create custom menus.
- Tolerance zone measurement of data processing results and various statistical processing routines for each item are available.
- Measurement result output in spreadsheet (CSV) format.
- Two models are available for profile projectors: a stand mounted type with a tilt system and a flexible-arm type that attaches to the side of the instrument next to the screen.

MeasurLink® ENABLED



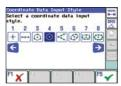
264-155E Stand mounted type

### Specifications

Model No.		QM-Data200		
Code No.		264-155E	264-156E	
Туре		Stand mount	Flexible arm	
Unit of measurement	Length	m	m	
Offic of friedsurement	Angle	Switchable between decimal degree and sexagesimal notation		
Resolution		0.1 µm		
Display unit		Colour graphic LCD (equipped with a backlight)		
External dimensions (M/	ν H ν D)	260 x 242 x 310 mm	318 x 153 x 275 mm	
External dimensions (WxHxD)		(including the stand section) (when the arm is horizont		
Mass		Approx. 2.9 kg	Approx. 2.8 kg	

### Graphic display

Measurement information and data are visualized on the back-lit LCD colour display with graphical interfaces. The geometric feature selected is displayed with the probing navigator. The measurements map and blink indication show the probing points and sequences. Simply probe points and click by following the blink indicator. Measurements can be easily completed even by a beginner. This improves operation accuracy and reduces errors and measurement time.



Clear function icons.



Coloured LCD display with backlight



Guided measurements



# **Optional Accessories**

# SERIES 332 - OPTOEYE-200 Image Edge Sensor for Profile Projectors

- The OPTOEYE-200 Image Edge Sensor eliminates the human error that can occur with visual alignment when using the cross hairs for edge location, thus ensuring speedy, accurate, and consistent measurements, regardless of the operator's skill level.
- Bright and dark buttons allow easy calibration.
- A thin fibre-optic cable for the detector connection allows easy set-up and use without obstructing the operator's vision.
- OPTOEYE is conveniently powered from the QM-Data200 via the connecting cable.



Locating the edge of a hole

**Optional Accessories** 

Description

PV-5110)

Sensor attachment A (for ø250

Sensor attachment B (for ø500

to ø350 mm screen of

to ø600 mm screen of

PJ-A3000 and PH-3515)

Code No.

12AAE671

12AAE672

# Specifications

Code No.		332-151	
	Directivity	Non-directional	
Imaga dataction	Minimum diameter	ø2 mm on the screen	
Image detection	Minimum width	1 mm on the screen	
	Maximum capture speed	1000 mm/s	
Illumination	Туре	Surface / Contour	
	Range	30 to 1500 Lux on the screen	
Brightfield/darkfield difference		20 Lux	
Repeatability		1 μm in contour illumination mode	
Function		Creating, performing, and editing measuring procedures	

# **Scales for Profile Projectors**

### **Standard Scales**

Used for checking magnification accuracy in conjunction with a reading scale.



Metric		
Code No.	172-116	172-330
Graduation	0.1	mm
D	ΓΟ	00

±(3+5L/1000) µm

Accuracy (20°C)\*

Inch	
Code No.	172-117
Graduation	.01"
Range	2"
Accuracy (20°C)	±.00013"

### **Reading Scales**

Specially designed for inspecting the magnified image of a standard scale on the projection screen.



Metric			
Code No.	172-118 172-161		172-329
Graduation		0.5 mm	
Range	200 mm	300 mm	600 mm
Accuracy (20°C)*	±(15+15L/1000) μm		ım

<sup>\*</sup> L = measured length (mm).

Inch			
Code No.	172-119	172-162	
Graduation	.02"		
Range	8"	12"	
Accuracy (20°C)	±.00071"		



<sup>\*</sup> L = measured length (mm)

# **Holder with Clamp**



Code No.	176-107
Max. workpiece height	35 mm
Mass	0.42 kg

### **Vertical Holder**



Code No.	172-132
Mass	1.3 kg

# **Workpiece Fixtures for Profile Projectors**

# **Rotary Tables**



Code No.	176-106	172-198	176-305	176-306
Effective glass diameter	66 mm	96 mm	182 mm	238 mm
Angular resolution	6′	2'	_	
Fine feed	_		Available	
Mass	1.7 kg	2.4 kg	5.5 kg	6.5 kg

# **Centre Support and Centre Support Riser**



172-142



172-14	
--------	--

Code No.	172-142	172-143
Description	Centre support	Centre support riser
Max. workpiece height	120 mm (240 mm*)	60 mm
Mass	3.3 kg	2.2 kg

<sup>\*</sup> When using a centre support riser (172-143).

# **Swivel Centre Supports**



Code No.	176-105	172-197
Max. workpiece	70 mm	80 mm
diameter	(45 mm*)	(65 mm*)
Max. workpiece length	140 mm	
Swivel range	±10°	
Mass	2.4 kg	2.5 kg

<sup>\*</sup> When swivelled 10°.

# **Rotary Vice**



Code No.	172-144
Rotation range	360°
Maximum workpiece height	60 mm
Width of jaws	40 mm
Angle graduations	5°
Mass	2.8 kg

# **V-Block with Clamp**



Code No.	172-234	172-378
Maximum workpiece diameter	50 mm	25 mm
Width of block	60 mm	41 mm
Mass	1.24 kg	0.8 kg

